







GROW your yields and GROW your profits.

The GROW Mobile System eliminates wasted aisle space and allows for multiple levels of growing area. By maximizing space, reducing energy use, and improving efficiency, it helps create better places to work and grow.

ELIMINATE WASTED AISLE SPACE

Shelving slides on rails to maximize grow area. Aisles open when and where you need them.

SAVE ON CLIMATE CONTROL COSTS

Growing more plants in the same space means reduced energy costs per plant.

GO VERTICAL

Gain even more grow area with multiple tiers.

IMPROVE AIRFLOW / LIGHT EXPOSURE

Welded uprights with horizontal bracing provide large openings for lighting and ventilation systems.

CREATE MORE COMFORTABLE WORKING CONDITIONS

Create wider aisles and use racking that's comfortable to reach across.




CHALLENGE Standard Tables Waste Space

Standard tables waste space both vertically and horizontally. Every aisle is a missed opportunity to grow more, and you're paying to heat and cool empty air above the tables.

SOLUTION

The GROW Mobile System Maximizes Yield

The GROW system moves to take full advantage of available floor space. It can also reach up to 60 feet long and 30 feet tall, allowing for two, three, or even four tiers of growing space.





GROW more with us

We offer the quality, service, and expertise you need to improve efficiency and profitability.

Quality & Durability

- Tens of thousands of Spacesaver systems have been in continual use for decades
- Durable materials including heavy-duty steel and anti-corrosion coatings
- Made in the USA

Safety

- Ergonomic handles with no pinch points
- Anti-tip option available
- Uprights accommodate accessories while maintaining structural integrity
- Safety lock prevents unexpected movement

Experience & Local Expertise

- Expert local space planning services
- System installation
- Staff training on system use
- Long-term service and maintenance
- Nearly 50 years in business
- 300,000 installations throughout
 North America and around the world

Customized for You

- Designed specifically for your space and your needs
- Phased installation available

Complete Solutions

- We bring our own expertise or we can work with your consulting team
- Integrate your existing racking, lighting, irrigation, and other systems or we can advise on new systems
- Our partnership with Hawthorne Gardening Company offers the best brands in horticulture

Set up for success

Spacesaver and Hawthorne Gardening Company offer a full suite of complementary services and products for new builds or renovations.

- Expert space planning services
- Consulting on lighting, irrigation, & other systems
- Installation and long-term maintenance
- Staff training on system operation



CASE STUDY

Growing more medical cannabis

This medical cannabis cultivation facility installed the GROW Mobile System to gain higher yields in its grow rooms.

GOAL:

Optimize space to gain higher yields

A controlled environment is key to growing a consistent product. The owners of this indoor cultivation facility were paying to control temperature, air flow, and humidity in their grow rooms, but they were wasting space and missing out on profits.

ACTION:

Install GROW systems

To take full advantage of the facility's square footage and its vertical space, the local Spacesaver consultant designed and installed two-tier racks and 42-foot-long carriages. The sturdy GROW racking accommodated the facility's existing lighting, ventilation, and irrigation systems.

RESULT:

Increased yields with immediate ROI

The system worked so well that the owners decided to install systems in all the facility's flowering rooms. In each case the local Spacesaver service crew worked with staff to minimize disruption and downtime, timing the consecutive GROW system installations to coincide with the end of each room's harvest.

"We went from 10 tables to 18, and now we have way more aisle space. That keeps the employees safe and happy."

GENERAL MANAGER, Medical Cannabis Cultivation Facility

GROWING together. From the ground up.

Rail Options

Rail systems guide GROW carriages to optimize space and provide access to aisles. Rails can be installed into new or existing flooring or they can be placed on top of existing floors. Regardless of which rail option you choose, smooth carriage movement is assured due to staggered joints that provide smooth transitions throughout the room.









Surface-Mount Rails

- For corrosion resistance, base channel is extruded aluminum alloy, and rail is hardened steel with a zinc-coated bar
- Top of rail extends .5" above floor surface meeting ADA requirements
- Anti-tip option available

In-Floor Rails

- Available in corrosion-resistant stainless steel or zinc-coated steel
- Rail is flush with floor surface
- Anti-tip option available

THE SPACESAVER ADVANTAGE:

Engineered for the long haul

Designed for decades of reliable operation, this complete solution offers robust components and unmatched attention to detail.



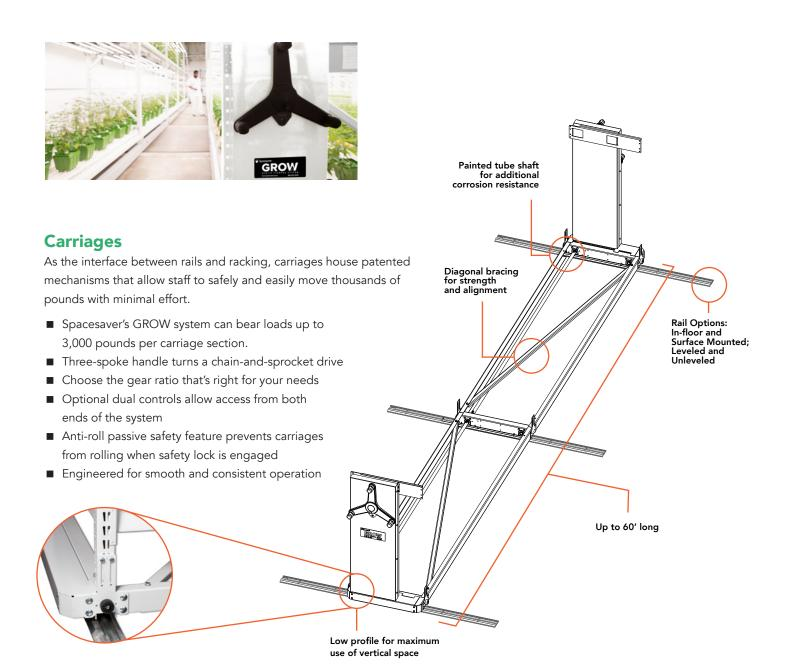
Rails are designed to resist corrosion and facilitate smooth carriage movement.



GROW White paint offers antimicrobial protection, high reflectivity, and corrosion resistance.



Even components that are typically concealed, like the line shaft, are protected with powder-coat paint.





Low-profile wheels in a dual-flange guidance system maximize vertical growing space and provide decades of smooth reliable operation with our patented drop-in wheel assemblies.



Our cross-braced carriages maintain alignment over years of constant use.



The front of each carriage is finished with a powder-coated steel panel to isolate interior mechanisms from moisture.

Vertical Shelving

Take your grow operation to the next level with systems that extend up to 30 feet tall. With three shelving options, Knockdown Widespan, RaptorRAC™ Widespan and our Widespan GROW Shelving all being constructed of heavyduty steel. Our Widespan GROW shelving is designed with welded uprights to maximize window spacing and provide stable, long-term support for plants, pots, and everything else you need to create an optimal growing environment. GROW White paint is designed for UV exposure and humid environments, with high reflectivity, excellent colorfastness, and antimicrobial properties.

1. Uprights

Fully welded to handle higher load capacities, our frames consist of horizontal braces and two separate uprights.

2. Welded Horizontal Bracing

Welded bracing maintains structural stability while providing a large opening to incorporate lighting and ventilation systems to improve airflow.



3. Beams

Beams are adjustable in 1.5" increments to optimize growing area at each phase of plant growth.

4. Steel GROW Trays

Steel GROW Trays with patent-pending sloped bracket improve drainage, prevent accidental run-off and raise plants off of tray surface. Trays are available in custom sizes as well as these standard sizes: 3x4, 4x4, 3x8, 4x8.





5. Steel GROW Tray Inserts

To help prevent moisture build-up under pots, we offer tray inserts made of steel that fit directly on top of the Steel GROW Trays.





Accessories



Universal Mounting Bracket

Attaches to the Widespan upright to mount electrical, plumbing or other components of the cultivation system.



Plumbing Bracket

Provides cultivators a standard hanging option for irrigation or other accessories. Hooks over existing front to back supports and attaches to a standard J-Hook pipe hanger.

Pantograph

To help eliminate draping electrical wires, the Pantograph is designed to be that raceway for carriage to carriage wire connections.



We maximize your Space. Hawthorne optimizes it for growth.




LIGHTING

Save energy and optimize performance with cutting-edge, energy-efficient fixtures with customizable controllability. Choose among the industry's most-trusted brands, including Gavita and Sun System.



HVAC

Establish an optimal growing environment with powerful and efficient air conditioners, fans, dehumidifiers, and humidifiers. We can explain your options and help you choose from top brands like Cultivation Air by Quest, Can-Filters, and more.



TRAYS

Streamline workflows and optimize growth with a wide selection of the best grow trays on the market, like Botanicare, Flo-n-Gro, and Duralastics.



HARDWARE & IRRIGATION

Feed your plants the right amount at the right time with customizable water pumps, irrigation systems, and more.



Spacesaver's partnership with Hawthorne Gardening Co. brings you expert advice and the best products in indoor horticulture.

All Hawthorne products integrate with the GROW Mobile System to streamline workflows and improve plant health.

If you're looking for guidance and expert insights, call on the Hawthorne Professional Technical Services Team. This group of horticulturists, biologists, soil scientists, engineers and growers has a combined 100+ years of field and research experience. They're backed by an unmatched R&D network that's dedicated to the future of cultivation, and they can advise on lighting layouts and fixture selection, HVAC planning, and many other aspects of your operation.

As for products, Hawthorne serves all growing categories, seamlessly integrating with Spacesaver's GROW system to deliver a one-stop solution for everything you need.

The Spacesaver-Hawthorne Partnership Brings You:

COMPLETE SOLUTIONS

- Extensive portfolio of complementary products
- Products designed by experts in space optimization, facility management, and plant health and productivity

SEAMLESS TRANSITION

- Technical and customer support, from consultation to installation to long-term maintenance
- Unparalleled resources to guide the way, relying on each company's 50+ years of specialized experience

SINGLE TRANSACTION

- One contract, one price
- Competitive pricing

EASY INSTALLATION

- Flexible installation options to suit your needs
- Quick timelines thanks to local, factory-certified installation and service crews
- Unrivaled North American distribution networks

POST-SALES SUPPORT

- Ongoing support long after the sale and installation are complete
- Information sharing within our network of researchers, growers, space planners, and engineers

Take advantage of one-stop cannabis solutions from



GROWDrying System

RAISE THE BAR





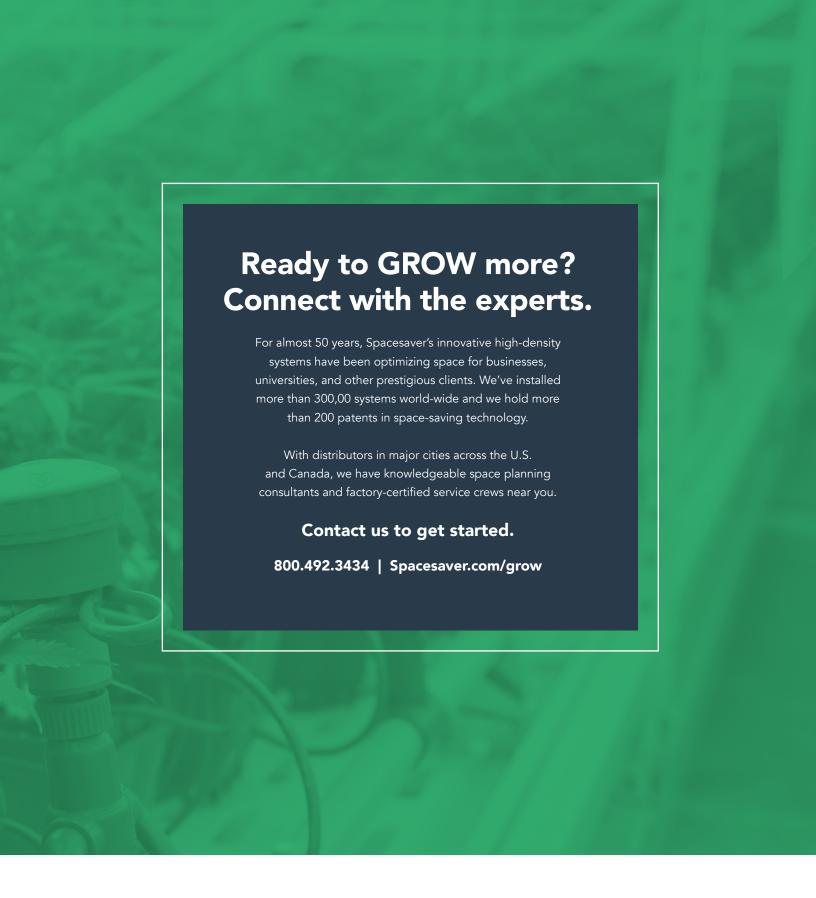


After you GROW more, we help you DRY more, too!

Spacesaver's patent-pending GROW Drying System consists of carts, racks, and mobile racking. Hang plants once and they remain untouched during transport and drying.

- Eliminate unnecessary handling
- Reduce terpene and THC degradation
- Streamline post-harvest management

Visit spacesaver.com/grow to learn more.





Spacesaver Corporation 1450 Janesville Avenue Fort Atkinson, WI 53538-2798 800.492.3434 www.spacesaver.com